ALVAREDUS Fairham



countrysidepartnerships.com







alvaredusfairham.co.uk

THE LOCAL AREA

ALVAREDUS Fairham







ALVAREDUS

Taking inspiration from Alvaredus de Clifton, a Norman knight who was appointed Warden of Nottingham Castle in the time of William the Conquerer, Countryside are proud to showcase our stunning collection of 333 new homes at Alvaredus, Fairham. Designed from the grassroots upwards on a gentle slope this development will provide unspoiled views over fields and countryside. Each aspect has been carefully crafted throughout to provide superb modern living with plenty of choice for everyone.

Alvaredus will include commercial spaces for shopping, work and leisure as well as dedicated natural outdoor space for playing, walking and cycling. Alvaredus, located just South of Nottingham, has easy access to the city centre, as well as still benefiting from its unique countryside location. You'll find a selection of convenience stores and a post office, as well as a very popular bi-weekly market. There is also a choice of large supermarkets under five miles away.

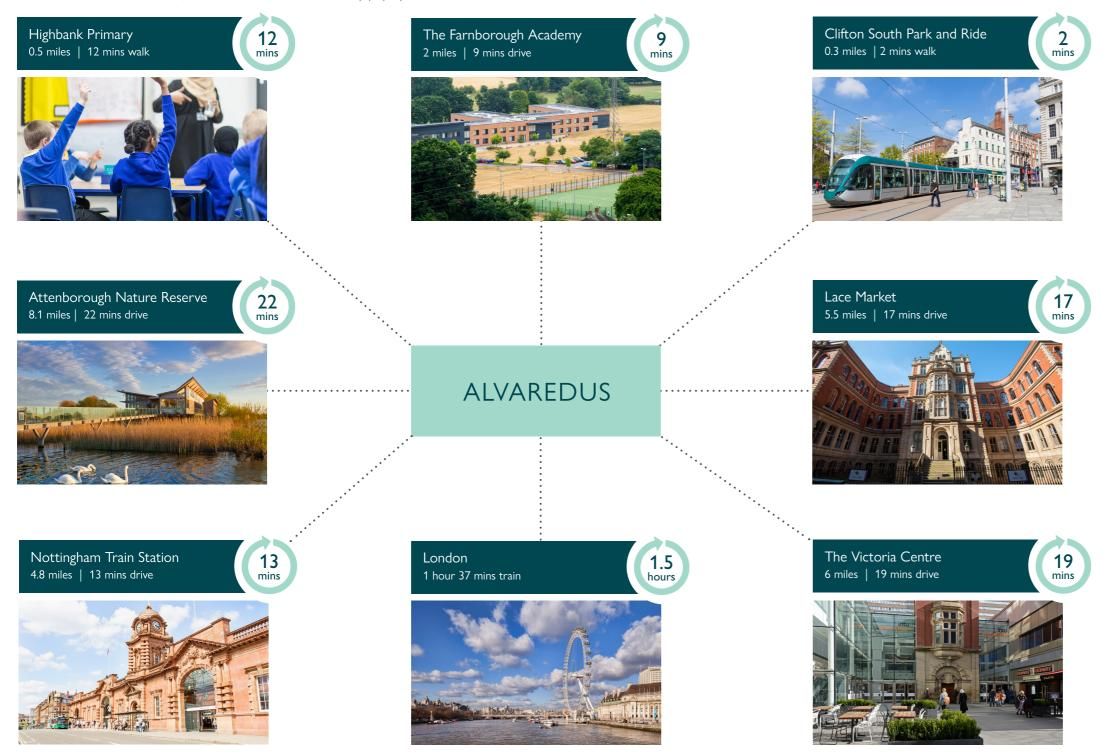
The River Trent is a 30 minute walk away from the development with mile after mile of footpaths and bridleway which are perfect for either a short stroll or a full day walking or cycling and taking in the peaceful river views. Right on the doorstep is the acclaimed Attenborough Nature Reserve, here there are a series of raised walkways above wetlands and lakes making for a superb family day out. With direct links to the M1 and East Midlands Airport,
Fairham is in a unique location. It sits alongside the new £150 million A453 Remembrance Way with Nottingham city centre a 20-minute drive or tram ride away. Tram services operate from Clifton South Tram Park & Ride every 15 minutes and the station is just a 2-minute walk away from the development.
East Midlands Airport's international connections are a 10-minute drive away, while direct services to London are within easy reach via the nearby East Midlands Parkway rail station.

For the little ones there are two local schools, both rated as 'Good' by OFSTED and for older children the Farnborough Academy is a brand new secondary school.

THE PERFECT POSITION

CLOSE TO THE CITY

Nottingham is easily reached by tram in just under half an hour from Alvaredus. Clifton South Tram Park & Ride is a 2-minute walk from the site, offering services into Central Nottingham every 15 minutes and more regularly at peak times. The city has evolved into a major shopping destination, there is an ever growing number of small and quirky independent boutiques which are nestled in between the usual high street favourites. For an evening out with friends the Lace Market district in central Nottingham is home to a great selection of restaurants and bars, catering for every taste and budget. Nottingham Street Food Club in The Victoria Centre, right in the heart of the city, opens it's doors every weekend with a great street food experience with dishes from all over the world prepared by pop up restaurants. You'll even be able to try some locally brewed craft beers here too which are very popular with the diners. Nottingham Castle is a firm favourite locally for a family day out, in parts the castle dates back to the year 143, and has just benefitted from a major £30m revamp. You can explore hidden caves and hear all manner of stories regarding famous local outlaw Robin Hood.



Distances and timings are approximate and for reference only. Calculated using maps.google.co.uk







CREATING A PLACE TO LIVE, WORK AND FLOURISH

Due to bring thousands of new homes, jobs and opportunities to Nottingham, Fairham will be the East Midlands' most significant mixed-use development.

The 606-acre site on the southern edge of the city boasts world-class connectivity and will become the region's prime commercial and residential destination.

Fairham will create a thriving new community and neighbourhood that is well-planned and friendly; a place that has a vibrant mix of residential and commercial sites designed and built to the highest standards.

The scheme will help provide new employment opportunities across the region as well as assisting Rushcliffe Borough Council in meeting its new homes target of 13,500 dwellings by 2030.

THE MASTERPLAN

Bringing together the different aspects of the site, the masterplan will facilitate the phasing and timing of the development. From commercial to residential to landscape and infrastructure, the role of the masterplan is to deliver the vision of creating a place to live, work and flourish.







P

1M SQ FT OF COMMERCIAL

EMPLOYMENT SPACE









WHY BUY NEW

Building a better future and caring for the environment, Countryside creates quality, eco-friendly and sustainable homes in the best locations.

Our outstanding range of new homes are designed for modern living, offering lower environmental impact, running costs and maintenance. These provide compelling reasons to choose a new home from Countryside. In recognition of this, we have received more than 100 awards for sustainability since 2000.

A new home from Countryside is on average 6.5 times more energy efficient than one built just 30 years ago.

Our developments contribute to a higher quality of life by protecting the environment, promoting social cohesion and strengthening the local economy. We achieve this through building attractive residential areas with their own architectural character and identity and convenient transport links to essential local amenities such as schools and shops.

In addition, our new homes are well designed, comfortable, safe, adaptable and wherever possible they are constructed from materials that have a reduced impact on the environment.

PURCHASE SCHEMES

Wherever you are in the home-buying market - a first-time buyer, looking to step up the property ladder or a downsizer - we have a variety of great purchase assistance schemes!

When your friends or fa deposit for a new Cour you AND we'll give you moving costs.
Are you an existing hom the simple way to make Countryside Home - an We'll buy your property minute 'drop-outs'.
Helping members of the assistance from Countr Ministry of Defence.
An exclusive scheme for benefit from the Govern need a 5% deposit to be The remaining 20% is a five years.
Are you an existing hon designed to help you se make the move into a b the estate agents on yo when your house is solo

family contributes a minimum of 5% to your untryside home, we'll give them a £2,000 thank ou an extra boost, with £5,000 towards your

ome owner? Our Home Exchange scheme is a sure you don't lose out on your brand new and saves you time and money along the way. ty at market value, therefore there are no last

he Armed Forces to own a home with tryside Homes, the government and the

or brand new homes, First-time buyers could ernment-backed equity loan where you only buy a brand new home with a 75% mortgage. a government loan, which is interest free for

ome owner? Our Smooth Move service is sell your old property quickly so that you can brand new Countryside Home. We'll deal with our behalf, and even pay the estate agents' fees old!

A HOME DESIGNED WITH YOU IN MIND

We are constantly reviewing our houses and ensuring they are everything that our customers want in a home. We are proud to have developed and launched a new range of homes.

These homes have been created to embrace modern design and styling, whilst retaining classic architectural traditions. An integral part of the design process for our new range of homes was to ensure they have a real wow factor and eye-catching kerb appeal. From designing external elevations to creating attractive street scenes through to maximising the flow and size of the rooms, the homes include a variety of features to capture the attention.

The size, positioning and number of windows in our new housing collection have created bright and airy homes, this mixed in with the higher ceilings gives your property a spacious feel.

The flow and layout of the new homes has been a key consideration to accommodate today's lifestyles, with a focus on future living. With the kitchen at the heart of the home, impressive family spaces have been included within them to create sociable living areas, while attention on master bedrooms and en suites has given the homes added desirability.





FIRM FOUNDATIONS MEANS PEACE OF MIND FOR YOU

When buying a new home, you want to be sure you can trust your builder. Choosing a Countryside Home gives you the peace of mind that comes from choosing a company that has been building some of the best homes in the UK for more than a hundred years.

We pride ourselves on being one of the country's leading housebuilders and have established an enviable reputation for the quality of our build and design, specification and customer service.

Each Countryside Home is carefully planned both to meet your needs and to integrate into the existing location.

We will often use local materials and reflect regional features. Trees are retained wherever possible and new landscaping added, along with footpaths and cycleways in many cases to help create a wonderful place to live.

ALVAREDUS Fairham





THE IRWELL 2 bedroom home



V 745	
16 X 7.45	10'1'' × 24'5''
	, , , , , , , , , , , , , , , , , , ,

Bedroom I	4.07×2.57	13'5'' × 8'5''
Bedroom 2	2.94 × 4.1	9'64''× 13'45''

The Irwell Variant: E3

Irwell depicted, refer to sales plan for variations. This floorplan has been produced for illustrative purposes only. Room sizes shown are between arrow points as indicated on plan. The dimensions have tolerances of + or -50mm and should not be used other than for general guidance. If specific dimensions are required, enquiries should be made to the sales consultant.

ovn	oven	tds	tumble dryer space
h	hob	c/c	cylinder cupboard
ds	dishwasher space	<►	measuring points
ws	washing machine space	\square	skylight windows
ffzs	fridge freezer space		SVP

Please refer to the sales consultant for specific plot details as the illustrations shown are computer generated impressions of how the property may look so are indicative only. External details or finishes may vary on individual plots and homes may be built in either detached or attached styles depending on the development layout. Exact specifications, window styles and whether a property is left or right handed may differ from plot to plot. Please refer to your plot specific kitchen layout for details.

The floorplans shown are not to scale. Measurements are based on the original drawings. Slight variations may occur during construction.

Produced by Milk.

0991 / 04.24



Fairham Homes England

- Stylish open-plan kitchen/dining/ living room with French doors leading to the garden
- Convenient store room and separate WC
- Spacious living room
- One further well proportioned bedroom
- Modern family bathroom

THE IRWELL 2 bedroom home

COUNTRYSIDE Homes







THE IVY 2 bedroom home



GROUND FLOOR	metres	feet/inches
Kitchen/Dining	2.33 × 2.71	7'8''×8'11''
Living Room	4.6 × 4.90	15'09'' × 16'07''

FIRST FLOOR

Bedroom I	3.09 × 3.06	10'2'' × 10'
Bedroom 2	4.17 × 2.79	13'9''× 9'2''

The lvy , Variant: E3 VI

The lvy depicted, refer to sales plan for variations. This floorplan has been produced for illustrative purposes only. Room sizes shown are between arrow points as indicated on plan. The dimensions have tolerances of + or -50mm and should not be used other than for general guidance. If specific dimensions are required, enquiries should be made to the sales consultant.

ovn	oven	tds	tumble dryer space
h	hob	c/c	cylinder cupboard
ds	dishwasher space	∢ ►	measuring points
WS	washing machine space	\square	skylight windows
ffzs	fridge freezer space		SVP

Please refer to the sales consultant for specific plot details as the illustrations shown are computer generated impressions of how the property may look so are indicative only. External details or finishes may vary on individual plots and homes may be built in either detached or attached styles depending on the development layout. Exact specifications, window styles and whether a property is left or right handed may differ from plot to plot. Please refer to your plot specific kitchen layout for details.

The floorplans shown are not to scale. Measurements are based on the original drawings. Slight variations may occur during construction.

Produced by Milk. 0991 / 04.24

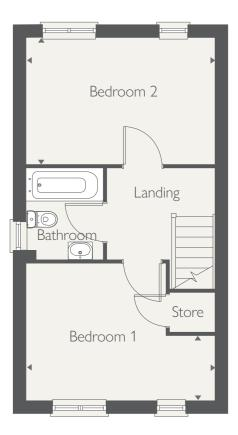


- Open-plan kitchen/diner with integrated appliances
- Spacious living room
- Convenient downstairs WC

THE IVY 2 bedroom home



alvaredusfairham.com





THE FOG 2 bedroom home

FIRST FLOOR

Kitchen/Dining

Living Room

Bedroom I

Bedroom 2

The Fog Variant: E3 V2

consultant.

metres

2.57 × 4.55

2.47 × 4.0

The Fog depicted, refer to sales plan for variations. This floorplan has been produced for illustrative purposes only. Room sizes shown are between arrow points as indicated on plan. The dimensions have tolerances of + or -50mm and should not be used

other than for general guidance. If specific dimensions are required, enquiries should be made to the sales

2.4 × 3.94 7'11" × 12'11"

3.3 × 5.24 |0'10'' × 17'2''

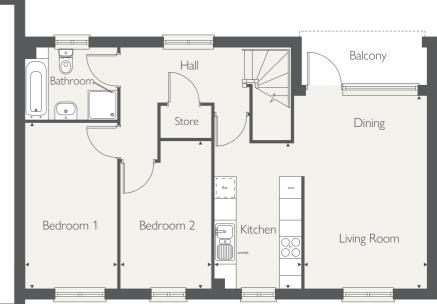
feet/inches

8'6'' × |4'||"

8'1"× 13'1"

SVP

FIRST FLOOR





- Drive through space
- Garage

THE FOG 2 bedroom home



Please refer to the sales consultant for specific plot details as the illustrations shown are computer generated impressions of how the property may look so are indicative only. External details or finishes may vary on individual plots and homes may be built in either detached or attached styles depending on the development layout. Exact specifications, window styles and whether a property is left or right handed may differ from plot to plot. Please refer to your plot specific kitchen layout for details.

The floorplans shown are not to scale. Measurements are based on the original drawings. Slight variations may occur during construction.

Produced by Milk.

0991 / 04.24











- Open-plan kitchen / diner with integrated appliances
- Light enhancing French doors
- Convenient downstairs WC
- Spacious living room

THE ASHOP 3 bedroom home







GROUND FLOOR	metres	feet/inches
Kitchen/Dining/Family	4.09 × 4.83	13'5'' × 15'10''
Living Room	2.97 × 4.32	9'9'' × 14'2''

FIRST FLOOR

Bedroom I	2.99 × 3.60	9'10'' × 11'10''
Bedroom 2	2.61 x 3.16	8'7''× 10'4''
Bedroom 3	2.53 × 2.02	8'4'' × 6'8''
	2.00 × 2.02	01 / 0

The Ashop Variant: E3

Ashop E3 FCT depicted, refer to sales plan for variations. This floorplan has been produced for illustrative purposes only. Room sizes shown are between arrow points as indicated on plan. The dimensions have tolerances of + or -50mm and should not be used other than for general guidance. If specific dimensions are required, enquiries should be made to the sales consultant.

ovn	oven	tds	tumble dryer space
h	hob	c/c	cylinder cupboard
ds	dishwasher space	<►	measuring points
ws	washing machine space	\square	skylight windows
ffzs	fridge freezer space		SVP

Please refer to the sales consultant for specific plot details as the illustrations shown are computer generated impressions of how the property may look so are indicative only. External details or finishes may vary on individual plots and homes may be built in either detached or attached styles depending on the development layout. Exact specifications, window styles and whether a property is left or right handed may differ from plot to plot. Please refer to your plot specific kitchen layout for details.

The floorplans shown are not to scale. Measurements are based on the original drawings. Slight variations may occur during construction.

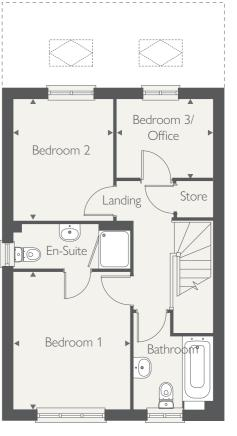
Produced by Milk.

0991 / 04.24





alvaredusfairham.com





THE ASHTON 3 bedroom home







2.39 × 2.69	7' '' × 8' 0''
4.60 × 4.90	15'2'' × 16'07''

Bedroom I	4.60 × 2.63	15'2''×8'8''
Bedroom 2	2.58 × 3.16	8'6''× 10'4''
Bedroom 3	1.93 × 2.10	6'4'' x 6'11''

The Ashton Variant: E3

The Ashton depicted, refer to sales plan for variations. This floorplan has been produced for illustrative purposes only. Room sizes shown are between arrow points as indicated on plan. The dimensions have tolerances of + or -50mm and should not be used other than for general guidance. If specific dimensions are required, enquiries should be made to the sales consultant.

ovn	oven	tds	tumble dryer space
h	hob	c/c	cylinder cupboard
ds	dishwasher space	<►	measuring points
ws	washing machine space	\square	skylight windows
ffzs	fridge freezer space		SVP

Please refer to the sales consultant for specific plot details as the illustrations shown are computer generated impressions of how the property may look so are indicative only. External details or finishes may vary on individual plots and homes may be built in either detached or attached styles depending on the development layout. Exact specifications, window styles and whether a property is left or right handed may differ from plot to plot. Please refer to your plot specific kitchen layout for details.

The floorplans shown are not to scale. Measurements are based on the original drawings. Slight variations may occur during construction.

Produced by Milk.





Fairham

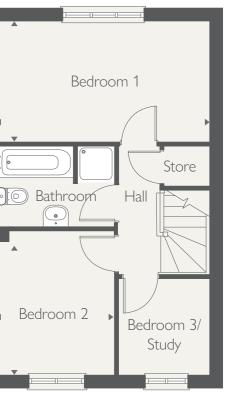
- Open-plan living/dining room
- Separate kitchen with integrated appliances
- Light enhancing French doors
- Convenient downstairs WC

THE ASHTON 3 bedroom home

COUNTRYSIDE

Homes







THE BELTON 3 bedroom home

FIRST FLOOR



GROUND FLOOR	metres	feet/inches
Kitchen/Dining	3.16 × 5.39	10'5'' × 17'8''
Living Room	3.08 × 5.39	10'2'' x 17'8''

FIRST FLOOR

Bedroom I	3.08×3.14	10'2'' × 10'4''
Bedroom 2	2.69 × 3.16	8'10'' × 10'5''
Bedroom 3/Office	2.69 x 1.67	8'10'' × 5'6''

The Belton Variant: E3

The Belton depicted, refer to sales plan for variations. This floorplan has been produced for illustrative purposes only. Room sizes shown are between arrow points as indicated on plan. The dimensions have tolerances of + or -50mm and should not be used other than for general guidance. If specific dimensions are required, enquiries should be made to the sales consultant.

ovn	oven	tds	tumble dryer space
h	hob	c/c	cylinder cupboard
ds	dishwasher space	<►	measuring points
ws	washing machine space	\square	skylight windows
ffzs	fridge freezer space		SVP

Please refer to the sales consultant for specific plot details as the illustrations shown are computer generated impressions of how the property may look so are indicative only. External details or finishes may vary on individual plots and homes may be built in either detached or attached styles depending on the development layout. Exact specifications, window styles and whether a property is left or right handed may differ from plot to plot. Please refer to your plot specific kitchen layout for details.

The floorplans shown are not to scale. Measurements are based on the original drawings. Slight variations may occur during construction.

Produced by Milk.

0991 / 04.24



- Open-plan kitchen / diner
- Light enhancing French doors to both the dining and living room
- Convenient downstairs WC
- Spacious living room

THE BELTON 3 bedroom home







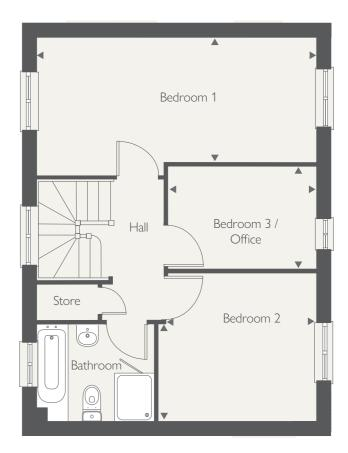






THE BLYTH **BESPOKE B** 3 bedroom home

FIRST FLOOR







GROUND FLOOR	metres	feet/inches
Kitchen/Dining	5.85 × 2.87	19'2'' × 9'5''
Living Room	5.84 × 2.8	19'2'' × 9'2''

FIRST FLOOR

Bedroom I	5.85 × 2.62	19'2'' x 8'7''
Bedroom 2	3.13 × 3.0	10'3''× 9'10''
Bedroom 3/Office	3.13 × 2.13	10'3'' × 7'

The Blyth Bespoke B Variant: E3B

Blyth Bespoke B depicted, refer to sales plan for variations. This floorplan has been produced for illustrative purposes only. Room sizes shown are between arrow points as indicated on plan. The dimensions have tolerances of + or -50mm and should not be used other than for general guidance. If specific dimensions are required, enquiries should be made to the sales consultant.

_			
ovn	oven	tds	tumble dryer space
h	hob	c/c	cyclinder cupboard
ds	dishwasher space	<►	measuring points
WS	washing machine space	\square	skylight windows
ffzs	fridge freezer space		SVP

Please refer to the sales consultant for specific plot details as the illustrations shown are computer generated impressions of how the property may look so are indicative only. External details or finishes may vary on individual plots and homes may be built in either detached or attached styles depending on the development layout. Exact specifications, window styles and whether a property is left or right handed may differ from plot to plot. Please refer to your plot specific kitchen layout for details.

The floorplans shown are not to scale. Measurements are based on the original drawings. Slight variations may occur during construction.

Produced by Milk.

0991 / 04.24



- Open-plan kitchen / diner with integrated appliances
- Light enhancing French doors
- Convenient downstairs WC
- Spacious living room

THE BLYTH **BESPOKE B**

3 bedroom home





alvaredusfairham.com

THE BLYTH BESPOKE 3 bedroom home



GROUND FLOOR	metres	feet/inches	
Living Room	3.16 x 4.13	10'4'' × 13'7''	
Kitchen/ Dining	4.45 × 3.8	4'7'' × 2'6''	

FIRST FLOOR

Bedroom I	2.96 × 3.2	9'8'' × 10'6''
Bedroom 2	3.06 × 2.56	10'1''× 8'5''
Bedroom 3/Office	2.47 × 2.12	8' " × 6' "

The Blyth Bespoke Variant: E3

Blyth Bespoke depicted, refer to sales plan for variations. This floorplan has been produced for illustrative purposes only. Room sizes shown are between arrow points as indicated on plan. The dimensions have tolerances of + or -50mm and should not be used other than for general guidance. If specific dimensions are required, enquiries should be made to the sales consultant.

oven tds tumble dryer space hob c/c cyclinder cupboard ь asher space 🔺 🕨 measuring points ashing machine space 🚫 skylight windows fridge freezer space SVP ffzs

Please refer to the sales consultant for specific plot details as the illustrations shown are computer generated impressions of how the property may look so are indicative only. External details or finishes may vary on individual plots and homes may be built in either detached or attached styles depending on the development layout. Exact specifications, window styles and whether a property is left or right handed may differ from plot to plot. Please refer to your plot specific kitchen layout for details.

The floorplans shown are not to scale. Measurements are based on the original drawings. Slight variations may occur during construction.

Produced by Milk

0991 / 04.24

• Open-plan kitchen / diner with integrated appliances

City Ster al

- Light enhancing Skylight windows & French doors
- Convenient downstairs WC
- Spacious living room

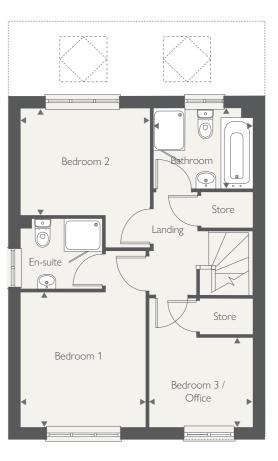
THE BLYTH BESPOKE

3 bedroom home











THE CEDAR 3 bedroom home



GROUND FLOOR	metres	feet/inches
Kitchen	3.06 × 2.84	10'1'' × 9'4''
Living Room	5.1 × 3.93	16'9'' x 12'11''

FIRST FLOOR

Bedroom I	4 × 2.78	13'2'' × 9'1''
Bedroom 2	3.09 × 3.02	10'2''× 9'11''
Bedroom 3	1.92 × 3.02	6'4'' x 9'11''

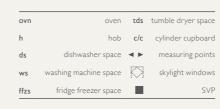
The Cedar Variant: E3 G

The Cedar depicted, refer to sales plan for variations. This floorplan has been produced for illustrative purposes only. Room sizes shown are between arrow points as indicated on plan. The dimensions have tolerances of + or -50mm and should not be used other than for general guidance. If specific dimensions are required, enquiries should be made to the sales consultant.

. ·	Open-plan	living r	nooml	dinon
•	Oben-blan	INNUS L	0011/	uner
		···· · · · · · · · · · · · · · · · · ·		

- Light enhancing French doors
- Convenient downstairs WC
- Separate kitchen with integrated appliances

THE CEDAR 3 bedroom home



Please refer to the sales consultant for specific plot details as the illustrations shown are computer generated impressions of how the property may look so are indicative only. External details or finishes may vary on individual plots and homes may be built in either detached or attached styles depending on the development layout. Exact specifications, window styles and whether a property is left or right handed may differ from plot to plot. Please refer to your plot specific kitchen layout for details.

The floorplans shown are not to scale. Measurements are based on the original drawings. Slight variations may occur during construction.

Produced by Milk.

0991 / 04.24

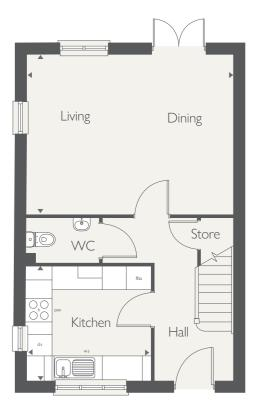


No. of Concession, Name of Concession, Name of Street, or other Distances of Concession, Name of Street, October of Concession, Name of Street, October of Concession, Name of Street, October of Concession, Name of Conces











- Open-plan kitchen / diner with integrated appliances
- Light enhancing French doors
- Convenient downstairs WC
- Spacious living room

THE FOSS 3 bedroom home





oven tds tumble dryer space

hob c/c cyclinder cupboard

SVP

dishwasher space 🔺 🕨 measuring points

ashing machine space 🚫 skylight windows

fridge freezer space

Please refer to the sales consultant for specific plot

impressions of how the property may look so are indicative only. External details or finishes may vary on individual plots and homes may be built in either detached

details as the illustrations shown are computer generated

or attached styles depending on the development layout. Exact specifications, window styles and whether a property is left or right handed may differ from plot to plot. Please refer to your plot specific kitchen layout for details. The floorplans shown are not to scale. Measurements are based on the original drawings. Slight variations may occur

ovn

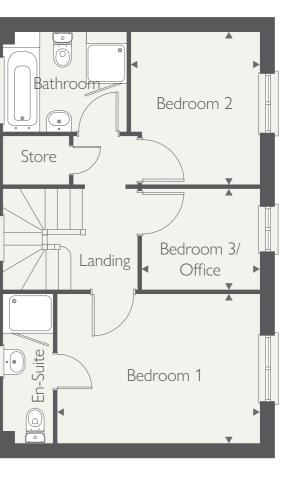
ь

ffzs

during construction. Produced by Milk.

0991 / 04.24

FIRST FLOOR









Kitchen/Dining	3.36 × 4.32	13'3'' x 14'2'
Living Room	4.49×3.08	14'9'' × 13'5'

Bedroom I	2.73 × 3.4	8' " × ' "
Bedroom 2	2.73×3.06	8' ''× 0'
Bedroom 3/Office	2.53 x 1.93	8'4'' x 6'5''

The Longford Variant: EI

The Longford depicted, refer to sales plan for variations. This floorplan has been produced for illustrative purposes only. Room sizes shown are between arrow points as indicated on plan. The dimensions have tolerances of + or -50mm and should not be used other than for general guidance. If specific dimensions are required, enquiries should be made to the sales consultant.

ovn	oven	tds	tumble dryer space
h	hob	c/c	cyclinder cupboard
ds	dishwasher space	<►	measuring points
WS	washing machine space	$[\square]$	skylight windows
ffzs	fridge freezer space		SVP

Please refer to the sales consultant for specific plot details as the illustrations shown are computer generated impressions of how the property may look so are indicative only. External details or finishes may vary on individual plots and homes may be built in either detached or attached styles depending on the development layout. Exact specifications, window styles and whether a property is left or right handed may differ from plot to plot. Please refer to your plot specific kitchen layout for details.

The floorplans shown are not to scale. Measurements are based on the original drawings. Slight variations may occur during construction.

Produced by Milk

0991 / 04.24



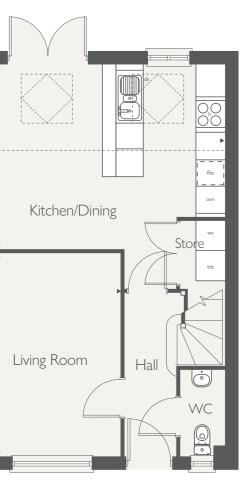
- Open-plan kitchen / diner with integrated appliances
- Light enhancing Skylight windows & French doors
- Convenient downstairs WC
- Spacious living room

THE LONGFORD 3 bedroom home



FIRST FLOOR







- Open-plan kitchen / diner with integrated appliances
- Light enhancing Skylight windows & French doors
- Convenient downstairs WC
- Spacious living room with feature bay window

THE LONGFORD B 3 bedroom home





Bedroom I	2.73 × 3.4	8' " × ' "
Bedroom 2	2.73 × 3.06	8' "× 0'
Bedroom 3/Office	2.55 × 1.97	8'4'' × 6'5''

The Longford B E3 depicted, refer to sales plan for variations. This floorplan has been produced for illustrative purposes only. Room sizes shown are between arrow points as indicated on plan. The dimensions have tolerances of + or -50mm and should not be used other than for general guidance. If specific dimensions are required, enquiries should be made to the sales consultant.

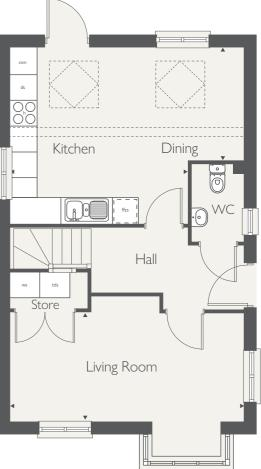
ovn	oven	tds	tumble dryer space
h	hob	c/c	cyclinder cupboard
ds	dishwasher space	∢ ►	measuring points
WS	washing machine space	\square	skylight windows
ffzs	fridge freezer space		SVP

Please refer to the sales consultant for specific plot details as the illustrations shown are computer generated impressions of how the property may look so are indicative only. External details or finishes may vary on individual plots and homes may be built in either detached or attached styles depending on the development layout. Exact specifications, window styles and whether a property is left or right handed may differ from plot to plot. Please refer to your plot specific kitchen layout for details.

The floorplans shown are not to scale. Measurements are based on the original drawings. Slight variations may occur during construction.

Produced by Milk

0991 / 04.24





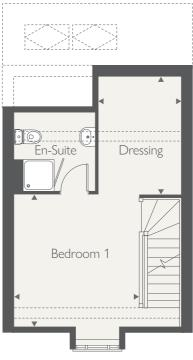
alvaredusfairham.com

FIRST FLOOR



THE NEW STAMFORD 3 bedroom home

SECOND FLOOR





The New Stamford

SECOND FLOOR

Bedroom 2 Bedroom 3/Office

Bedroom I

ffzs

during construction. Produced by Milk. 0991 / 04.24

Variant: E2 New Stamford depicted, refer to sales plan for variations. This floorplan has been produced for illustrative purposes only. Room sizes shown are between arrow points as indicated on plan. The dimensions have tolerances of + or -50mm and should not be used other than for general guidance. If specific dimensions are required, enquiries should be made to the sales consultant.

er space 🖪 🕨

fridge freezer space

Please refer to the sales consultant for specific plot details as the illustrations shown are computer generated impressions of how the property may look so are

indicative only. External details or finishes may vary on individual plots and homes may be built in either detached

or attached styles depending on the development layout. Exact specifications, window styles and whether a property is left or right handed may differ from plot to plot.

Please refer to your plot specific kitchen layout for details.

The floorplans shown are not to scale. Measurements are based on the original drawings. Slight variations may occur

vashing machine space 🚫 skylight windows

metres

4.26 x 2.43

1.92 × 2.79

4.26 x 3.46

oven tds tumble dryer space

hob c/c cylinder cupboard

measuring points

SVP

feet/inches

9'3'' x 11'3''

9'4'' x 18'1''

14' × 8'

6'4'' × 9'2''

|4' × ||'4''

GROUND FLOOR



GROUND FLOOR 2.82 x 3.43 Kitchen 2.85 × 5.52 Living/Dining Room FIRST FLOOR




• Open-plan kitchen/dining and living room

• Private master bedroom with en-suite, dressing area and skylight windows

- Two further well-proportioned bedrooms
- Modern family bathroom

THE NEW STAMFORD 3 bedroom home





FIRST FLOOR



THE DEE THREE

3 bedroom home



GROUND FLOOR	metres	feet/inches
Kitchen/Dining	5.86 × 3.09	19'3'' × 10'2''
Living Room	3.49 × 4.39	11'6'' x 14'5''

FIRST FLOOR

Bedroom I	5.77 × 3.12	19'0'' × 10'3''
Bedroom 2	3.07 × 3.22	10'1"×10'7"
Bedroom 3/Office	2.70 × 2.12	8' " × 6' "

The Dee Three

ffzs

Variant: EI The Dee Three depicted, refer to sales plan for variations. This floorplan has been produced for illustrative purposes only. Room sizes shown are between arrow points as indicated on plan. The dimensions have tolerances of + or -50mm and should not be used other than for general guidance. If specific dimensions are required, enquiries should be made to the sales consultant.

oven tds tumble dryer space

hob **c/c** cylinder cupboard r space 🔺 🕨 measuring points

SVP

hing machine space 🚫 skylight windows

fridge freezer space

Please refer to the sales consultant for specific plot

impressions of how the property may look so are indicative only. External details or finishes may vary on individual plots and homes may be built in either detached or attached styles depending on the development layout. Exact specifications, window styles and whether a property

is left or right handed may differ from plot to plot. Please refer to your plot specific kitchen layout for details.

during construction.

Produced by Milk. 0991 / 04.24

The floorplans shown are not to scale. Measurements are based on the original drawings. Slight variations may occur

details as the illustrations shown are computer generated

Open-plan kitchen / diner
with integrated appliances

- Light enhancing French doors
- Convenient downstairs WC
- Spacious living room

THE DEE THREE

3 bedroom home



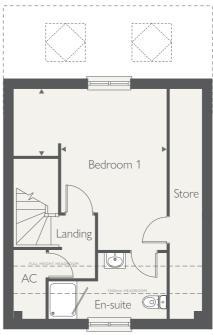






THE DUNHAM 4 bedroom home

SECOND FLOOR



FIRST FLOOR

Kitchen/Dining Living Room

GROUND FLOOR

Bedroom 2	2.74 × 3.17	9' × 10'5''
Bedroom 3	2.74 × 3.28	9' × 10'9''
Bedroom 4/Office	2.55 x 1.89	8'5'' × 6'2''

metres

3.33 x 3.29

4.46 x 1.97

SECOND FLOOR

1.95 x 1.89 6'5'' x 6'2'' Bedroom I

The Dunham

Variant: EI B The Dunham depicted, refer to sales plan for variations. This floorplan has been produced for illustrative purposes only. Room sizes shown are between arrow points as indicated on plan. The dimensions have tolerances of + or -50mm and should not be used other than for general guidance. If specific dimensions are required, enquiries should be made to the sales consultant.

ovn	oven	tds	tumble dryer space
h	hob	c/c	cylinder cupboard
ds	dishwasher space	<►	measuring points
WS	washing machine space	$[\square]$	skylight windows
ffzs	fridge freezer space		SVP

details as the illustrations shown are computer generated impressions of how the property may look so are indicative only. External details or finishes may vary on individual plots and homes may be built in either detached or attached styles depending on the development layout. Exact specifications, window styles and whether a property is left or right handed may differ from plot to plot.

The floorplans shown are not to scale. Measurements are based on the original drawings. Slight variations may occur during construction.

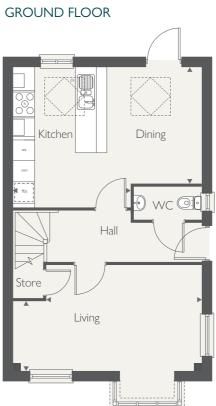
Produced by Milk.

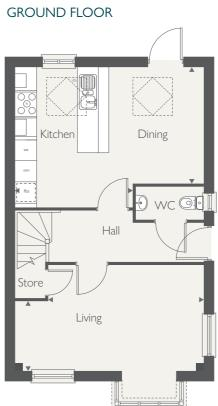
0991 / 04.24



ffzs	fridge freezer space		SVP
ws	washing machine space	$[\square]$	skylight windows
ds	dishwasher space	<►	measuring points
h	hob	c/c	cylinder cupboard
ovn	oven	tds	tumble dryer space

Please refer to the sales consultant for specific plot Please refer to your plot specific kitchen layout for details.







- Open-plan kitchen / diner with integrated appliances
- Impressive skylight windows
- Convenient downstairs WC
- Spacious living room

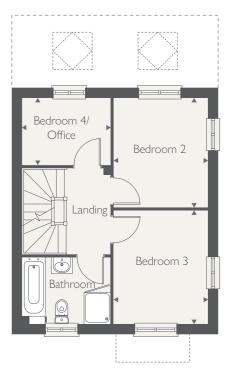
THE DUNHAM 4 bedroom home







FIRST FLOOR





THE BOWMONT 4 bedroom home

FIRST FLOOR





GROUND FLOOR	metres	feet/inches
Kitchen/Dining/Family	8.45 × 2.9	27'9'' × 9'6''
Living Room	3.92 × 3.55	2' " × '8"
Study	2.36 x 2.19	7'9'' × 7'2''

FIRST FLOOR

Bedroom I	3.41 × 3.09	11'3'' × 10'2''
Bedroom 2	3.02 × 2.72	9' "x 8' "
Bedroom 3	3.86 × 2.04	12'8'' × 6'8''
Bedroom 4	2.17 × 2.01	7'2''x 6'7''

The Bowmont

Variant: VI The Bowmont depicted, refer to sales plan for variations. This floorplan has been produced for illustrative purposes only. Room sizes shown are between arrow points as indicated on plan. The dimensions have tolerances of + or -50mm and should not be used other than for general guidance. If specific dimensions are required, enquiries should be made to the sales consultant.

ovn	oven	tds	tumble dryer space
h	hob	c/c	cylinder cupboard
ds	dishwasher space	∢ ►	measuring points
WS	washing machine space	\square	skylight windows
ffzs	fridge freezer space		SVP

Please refer to the sales consultant for specific plot details as the illustrations shown are computer generated impressions of how the property may look so are indicative only. External details or finishes may vary on individual plots and homes may be built in either detached or attached styles depending on the development layout. Exact specifications, window styles and whether a property is left or right handed may differ from plot to plot. Please refer to your plot specific kitchen layout for details.

The floorplans shown are not to scale. Measurements are based on the original drawings. Slight variations may occur during construction.

Produced by Milk

0991 / 04.24

- Spacious living room with beautiful bay window
- Stylish open-plan kitchen and dining/family room
- Impressive skylight windows and French doors leading to rear garden
- Practical study and downstairs WC
- Master bedroom with en-suite

THE BOWMONT 4 bedroom home







THE STRATFORD 4 bedroom home



GROUND FLOOR	metres	feet/inches
Kitchen/Dining	3.09 × 8.9	10'2'' × 29'2''
Living Room	3.29 x 6.66	10'10" × 21'10"

FIRST FLOOR

Bedroom I	3.31 × 3.5	10'11'' × 11'6''
Bedroom 2	3.07 × 3.38	0' "× '
Bedroom 3	2.61 × 3.19	8'7'' × 10'6''
Bedroom 4	2.25 × 3.06	7'4'' × 10'

The Stratford Variant: EI-V4

ffzs

The Stratford depicted, refer to sales plan for variations. This floorplan has been produced for illustrative purposes only. Room sizes shown are between arrow points as indicated on plan. The dimensions have tolerances of $\!+$ or -50mm and should not be used other than for general guidance. If specific dimensions are required, enquiries should be made to the sales consultant.

oven tds tumble dryer space hob **c/c** cylinder cupboard measuring points \boxtimes skylight windows ashing machine space SVP fridge freezer space

Please refer to the sales consultant for specific plot details as the illustrations shown are computer generated impressions of how the property may look so are indicative only. External details or finishes may vary on individual plots and homes may be built in either detached or attached styles depending on the development layout. Exact specifications, window styles and whether a property is left or right handed may differ from plot to plot. Please refer to your plot specific kitchen layout for details.

The floorplans shown are not to scale. Measurements are based on the original drawings. Slight variations may occur during construction.

Produced by Milk

0991 / 04.24







• Stylish open-plan kitchen and dining/ family room with beautiful bay window

- Impressive skylight windows and French doors leading to rear garden
- Spacious separate living room with stylish bay window and French doors
- Master bedroom with en-suite and bay window
- Three further well-proportioned bedrooms

THE STRATFORD 4 bedroom home





FIRST FLOOR

GROUND FLOOR



Windows and doors vary dependent on plot, speak to a sales advisor for more information





WHAT'S INCLUDED IN YOUR NEW HOME?

KITCHENS

- Choose from a selection of custom designed kitchens and worktops (subject to build stage)
- Upstands to worktops
- Stainless steel 1 $\frac{1}{2}$ bowl sink to 3 and 4 beds
- Pillar taps in 3 and 4 beds
- Single under worktop oven with 4 ring gas hob and stainless steel splashback in 3 beds

- Integrated oven with 5 ring gas hob and stainless steel splashback in 4 beds
- Curved glass oven hood
- White sockets and USB point
- White pendant lamps throughout

Whilst every effort has been made to ensure that the information contained in this leaflet is correct, it is designed specifically as a guide and Countryside Homes reserve the right to amend the specification as necessary and without notice. This does not constitute or form any part of a contract or sale. Images are indicative and may include items of non-standard specification. Please ask a Sales Consultant for further details. *Where design restricted, a radiator may be required instead of a towel rail.

BATHROOMS

- White bathroom suite with shower over bath (on selected plots, the shower over bath is handheld)
- Fitted glass shower bath screen
- White porcelain washbasin with chrome mixer tap and clicker waste
- Porcelanosa tiles, 450mm in height from top of bath. Full height tiling to length and sides of bath when high level shower is fitted above bath
- Splashback to basin only
- Full height tiling to all shower walls within shower cubicle
- Chrome bezel LED bulkhead lights
- Towel radiator as standard in 4 beds*

WHAT'S INCLUDED IN YOUR NEW HOME?

INSIDE YOUR HOME

- Gas-fired boiler heating system
- Round top radiators
- Mains powered smoke or heat detector and battery powered CO2 detector
- Ovolo style skirting board
- Internal woodwork painted brilliant white gloss
- White cottage style internal doors with aluminium door furniture
- Extraction fans to kitchen, utility, bathrooms, en-suites and cloakrooms

OUTSIDE YOUR HOME

- Skylight windows
- White UPVC windows and French doors with double-glazing
- Satin chrome front door furniture
- Chrome plated door numerals
- Outside tap
- Rotavated front and rear garden
- Fully turfed front garden with selected trees and shrubs

SECURITY

- Exterior light to front, wire only to rear
- 1.8 metre fencing to rear garden between houses
- Multi-point locking system to front and French doors

GENERAL

- White sockets and switch faceplates
- White pendant lamps throughout
- White matt emulsion to internal walls and ceiling

All the below come as part of our integrated multimedia points:

- Telephone point provided in living room and study of 4 beds
- Media plate in living room
- 2 x USB charging points to bedroom 1







ALVAREDUS

Alvaredus, Nottingham Road, Fairham, Nottingham NG11 8NR W3W-email.cheek.view

FROM M1 NORTH

- Follow M1 to Remembrance Way / A453
- At junction 24, use the left 2 lanes to take the A50 /A453 exit to Stoke / Derby / Nottingham (S)
- At Kegworth Interchange, exit onto Remembrance Way / A453
- At Mill Hill Roundabout, take the 2nd exit onto Barton Ln/Remembrance Way / A453
- At the next roundabout, take the 3rd exit onto Clifton Lane
- Continue straight down Clifton Lane/Nottingham Road for around 0.7 miles and the development will be on your left

Cover photograph a view of Nottingham Castle. Not view from the development. The streetscene shown above has been produced for illustrative purposes only, please check the details of the homes you are interested in with the sales consultant.

Countryside Homes, 1 Penman Way, Grove Park Leicester, LE19 1SY Telephone: 0116 464 8900 Produced by Milk 0988 / 08.23





Printed using bio inks formulated from sustainable raw materials. When you have finished with this brochure please recycle it. Countryside Homes, 1 Penman Way, Grove Park Leicester, LE19 1SY Telephone: 0116 464 8900 Produced by Milk 0988 / 08.23 NEW HOMES QUALITY CODE