# COPPICE HILL Houghton Regis







# COPPICE HILL Houghton Regis



countrysidepartnerships.com



Existing residential area

### 3 bedroom homes

The Ashop
The Blyth
The Foss
The Longford
The New Ashbourne

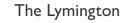
### 4 bedroom homes



The Bowmont



The Dunham





The Oakham

The Stratford

This plan has been produced for home identification purposes only and may be subject to change. Please check the details of your chosen plot and house type with the sales consultant. Development layout plan correct at time of going to print.

Countryside Homes Limited, Countryside Partnerships Northern Home Counties region Building 7, Caldecotte Lake Business Park, Milton Keynes, Buckinghamshire MK7 8JU. Telephone: 01908 088 500

Produced by the Vistry Group Design Studio.

M0011 DS06366 / 10.23





# COPPICE HILL Houghton Regis



countrysidehomes.com





	3 bedroom	The Longford	The New Ashbourne	The Blyth	The Foss	The Ashop	4 bedroom	The Dunham	The Lymington	The Bowmont	The Oakham	The Stratford	The Melton
DOORS AND WINDOWS													
Front door (and side door where applicable) with multi-point security locking system		•	•	•	•	•		•	•	•	•	•	-
Double glazed UPVC windows		•	•	•	•	•		•	•	•	•	•	-
Double glazed UPVC French doors		•	•	•	•	•		•	•	•	•	•	-
Trio of skylights to master bedroom								•					
Internal doors in white with polished chrome lever and round rose handle		•		•	•	•		•	•	•	•	•	•
Paving outside French doors		-		•	•	•		-	•	•	•	•	•
GENERAL													
Walls and ceilings painted in matt white emulsion		•		•	•	•		•	•	•	•	•	-
Combined usb/socket in kitchen, living room and bedrooms		•		•	•	•		•	•	•	•	•	-
Chrome-effect switches and sockets to ground floor		•		•	•	•		•	•	•	•	•	-
Media plate to living room		•		•	•	•		•	•	•	•	•	•
Media point to family area and master bedroom		•		•	•	•		•	•	•	•	•	•
I heating with wall mounted combi-boiler, programme selector and room thermostat(s)		•	•	•	•	•			•	•			
s central heating with wall mounted boiler and separate hot water cylinder, programme selector and room thermostat(s)								•			•	•	•
Thermostatic valves to all radiators (with the exception of rooms with separate thermostat control)		•	•	•	-	•		•	•	•	•	•	•
External tap		•		•	•	•		•	•	•	•	•	-
External light fitted to front porch and French doors		•	-		•	•			•	•	•	•	•
Mains wired smoke detectors with battery back-up		•	-		•	•				•	•	•	•
Battery powered Carbon Monoxide detector (wall mounted)		•	-	-	•	•		•	•	•	•	•	•
Power and lighting to 'on plot' garage (where applicable)		•	-	-	•	•		•	•	•	•	•	•
Landscaped front gardens		•		•	•	•		•	•	•	•	•	•
NHBC Buildmark cover		•		•	•	•		•	•	•	•	•	•
First two years' customer service support from Countryside Homes		•	-	•	•	•		•	•	•	•	•	•

Gas central h

Gas o

Fitted as standard - included in the property. All measurements shown are approximate.

\* The options to choose from are a selected range and your choice is subject to the stage of construction. Please ask our sales consultant for further details.

COPPICE	E HILL
Houghton	Regis

Use this guide to see what features are included in your new home.

3 bedroom	The Longford	The New Ashbourne	The Blyth	The Foss	The Ashop	4 bedroom	The Dunham	The Lymington	The Bowmont	The Oakham	The Stratford	The Melton	
-----------	--------------	-------------------	-----------	----------	-----------	-----------	------------	---------------	-------------	------------	---------------	------------	--

. .

. .

• •

. .

. .

. .

. .

. .

. .

. .

• •

. .

. .

• . . . . . .

. . . . .

. . . . . . . .

. . . .

. .

.

.

. . . . . .

• • • • • • •

• • • • • •

.

. . 

. . . .

.

•

•

•

• • • • • •

. . . . . . .

. . . .

. . . .

. . . . .

. . .

. . . .

• • • • • •

.

.

•

	CF	١	
 •••	· · ·		

Т

•	•	•	•	•	Choose your Standard fitted kitchen (doors & worktops with 100mm upstand)*
					Choose your Premium fitted kitchen (doors & worktops with 100mm upstand)*
•				•	Stainless steel sink and drainer (single and a half bowl) with chrome single-lever mixer tap
					Stainless steel sink and drainer (single bowl) with chrome mixer tap in utility
-	•		•		Hotpoint 4 burner hob (60cm) with single high level oven, glass splashback and chimney hood
					Hotpoint 5 burner hob (75cm) with double high level oven, glass splashback and chimney hood
•		•	•	•	Chrome LED downlights to kitchen (and family area where applicable)
		•	•	•	LED under-unit lighting
•	•	•	•	•	Large skylights to kitchen / dining or family area
•		•	•	•	Indesit integrated 70 / 30 fridge freezer
					50cm breakfast bar
					100cm breakfast bar
-				•	120cm breakfast bar
					180cm breakfast bar
-				•	Space for an integrated dishwasher with plumbing and electrics in the kitchen
•		-	•	-	Space for freestanding washing machine with plumbing and electrics in utility room or understairs utility cupboard
	•				Space for freestanding washing machine with plumbing and electrics in the utility cupboard (no worktop)
T					Space for integrated washing machine in the kitchen, with plumbing and electrics
					BATHROOMS AND EN SUITE(S)
•	•	•	•	•	Ideal Standard white Concept Arc suite including vanity unit under Concept Cube basin to bathroom and en suite/s
	•		•	•	Ideal Standard white Concept Arc suite to downstairs WC
	•	•	•	•	Handheld shower attachment to bath
+					Shower cubicle with thermostatic shower to bathroom

Ideal Standard white Concept Arc suite including vanity unit under Concept Cube basin to bathroom and en suite/s	•	•	•	•	•
Ideal Standard white Concept Arc suite to downstairs WC		•	•		•
Handheld shower attachment to bath		•	•	•	•
Shower cubicle with thermostatic shower to bathroom			-	•	
En suite in master bedroom		•	•	•	•
En suite in bedroom 2					
Porcelanosa wall tiling (splashback to basins, half-height over bath, and full-height to shower cubicle/s)	-	•	•	•	•
Glass shelved area over bath with downlight	-		-		•
Chrome LED downlights to bathroom and en suite/s	-	-	•	•	•
Chrome towel rail to bathroom and en suite/s (where applicable)		•	•		•





# SO MUCH CHOICE ...

Part of the excitement of buying a new home is the thrill of being the first person to live in the property and having a brand new contemporary kitchen and modern bathroom. Our premium brand partners ensure that all of our fixtures and fittings comply with the latest Government building regulations and only branded appliances are installed in your new home.

Once you know what specification comes included, there are a range of additional items and options, from our specially selected kitchen worktops and cupboard doors to choose from, including adding smooth sliding wardrobes to your bedroom\*.

The availability of items is subject to the stage of build, and can vary by development and house type. Our sales consultants will be happy to provide guidance.







\* Wardrobes are to selected bedrooms and subject to housetype. Please ask a sales consultant for details.

The specification shown in this leaflet is correct at the time of going to press. Countryside Homes is continually reviewing and updating the specification on all housetypes and therefore reserves the right to change specification details. Photographs depict a typical Countryside Homes interior and may include optional upgrades. For full details regarding current specification and finishes, for the plots you are interested in, please refer to our sales consultant.

Produced by the Vistry Group Design Studio.

Coppice Hill DS10233 / 06.24



# THE ASHOP

11

THREE BEDROOM HOME

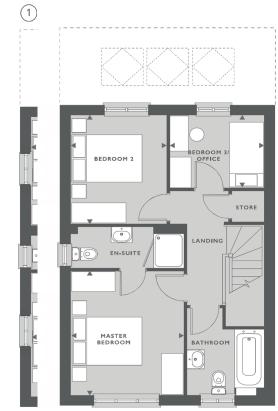




# THE ASHOP

### THREE BEDROOM HOME





## FEATURES:

- Stylish open-plan kitchen and dining/family room
- Impressive skylight windows and French doors leading to rear garden
- Master bedroom with en-suite
- Separate living room with bay window

### GROUND FLOOR

KITCHEN/DINING/ FAMILY ROOM LIVING ROOM

5.97M × 5.22M	19'7" X 17'2"
4.30M X 2.97M	14'1" X 9'9"

### FIRST FLOOR

 MASTER BEDROOM
 3.45M × 3.04M
 11'4" × 10'0"

 BEDROOM 2
 3.29M × 2.59M
 10'10" × 8'6"

 BEDROOM 3
 2.52M × 2.09M
 8'3" × 6'10"

Alternative ground floor layout and additional window to master bedroom and bedroom 2 applies to plots 192 and 200 only

K Skylight windows

SVP

Please refer to the sales consultant for specific plot details as the illustrations shown are computer generated impressions of how the property may look so are indicative only. Furniture positioning is indicative only, wardrobes are not included and are only there for illustration purposes. External details or finishes may vary on individual plots and homes may be built in either detached or attached styles depending on the development layout. Exact specifications, window styles and whether a property is left or right handed may differ from plot to plot. The floorplans shown are not to scale. Measurements are based on the original drawings. Slight variations may occur during construction. Produced by the Vistry Group Design Studio. When you have finished with this leaflet please recycle it. DS11513 / 09.24



## THE FOSS

THREE BEDROOM HOME



### FEATURES:

- Stylish open-plan kitchen and dining/family room
- Impressive skylight windows and French doors leading to rear garden
- Spacious separate living room with French doors
- Master bedroom with en-suite
- Modern family bathroom with separate shower cubicle

### **GROUND FLOOR**

KITCHEN/DINING	5.20M X 2.97M	17'1" × 9'9"
FAMILY ROOM	3.80M X 2.37M	12'6" × 7'9"
LIVING ROOM	5.15M X 2.92M	16'11" × 9'7"

### FIRST FLOOR

MASTER BEDROOM	3.97M X 2.92M	13'0" × 9'7"
BEDROOM 2	3.04M X 2.56M	10'0" × 8'5"
BEDROOM 3	2.34M X 1.96M	7'8" × 6'5"

Bay window and additional bathroom window apply to \* plots 43, 134, 190, 226, 241 and 252 only

k x Skylight windows

**SVP** 

\*

0:0

BATHROOM

BEDROOM 2

STORE

LANDING

BEDROOM

Please refer to the sales consultant for specific plot details as the illustrations shown are computer generated impressions of how the property may look so are indicative only. Furniture positioning is indicative only, wardrobes are not included and are only there for illustration purposes. External details or finishes may vary on individual plots and homes may be built in either detached or attached styles depending on the development layout. Exact specifications, window styles and whether a property is left or right handed may differ from plot to plot. The floorplans shown are not to scale. Measurements are based on the original drawings. Slight variations may occur during construction. Produced by the Vistry Group Design Studio. When you have finished with this leaflet please recycle it. DS11513 / 09.24

# THE NEW ASHBOURNE

THREE BEDROOM HOME



> COUNTRYSIDE Homes

# THE NEW ASHBOURNE

#### **THREE** BEDROOM HOME



#### FEATURES:

- Stylish open-plan kitchen/dining room
- Impressive skylight windows and French doors leading to rear garden
- Spacious separate living room with beautiful bay window
- Master bedroom with en-suite
- Integrated single garage

#### GROUND FLOOR

KITCHEN/DINING ROOM	5.27M × 3.39M	17'4" × 11'2"
LIVING ROOM	4.46M × 3.13M	14'8" × 10'3"

#### FIRST FLOOR

MASTER BEDROOM	3.68M × 2.81M	12'1" × 9'3"
BEDROOM 2	3.15M × 3.00M	10'4" × 9'10"
BEDROOM 3	3.00M × 2.48M	9'10" × 8'2"

 Alternative living room layout and additional window to bedroom 3 applies to plots 55 and 58 only

SVP

Please refer to the sales consultant for specific plot details as the illustrations shown are computer generated impressions of how the property may look so are indicative only. Furniture positioning is indicative only, wardrobes are not included and are only there for illustration purposes. External details or finishes may vary on individual plots and homes may be built in either detached or attached styles depending on the development layout. Exact specifications, window styles and whether a property is left or right handed may differ from plot to plot. The floorplans shown are not to scale. Measurements are based on the original drawings. Slight variations may occur during construction. Produced by the Vistry Group Design Studio. When you have finished with this leaflet please recycle it. DS11513 / 09.24

# THE **BLYTH**

THREE BEDROOM HOME

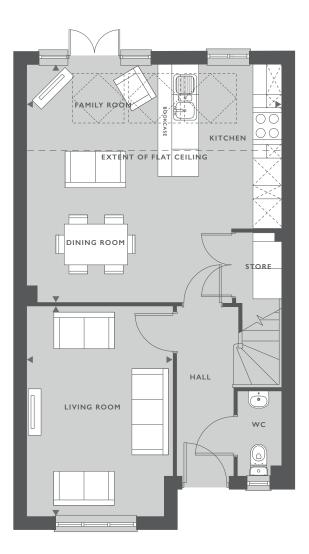


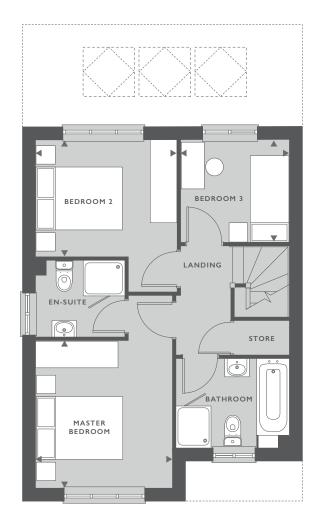


Homes

# THE **BLYTH**

### THREE BEDROOM HOME





### FEATURES:

- Stylish open-plan kitchen/dining room
- Impressive skylight windows and French doors leading to rear garden
- Spacious separate living room
- $\ensuremath{\cdot}$  Convenient downstairs store room and WC
- Master bedroom and en-suite with shower cubicle
- Two further well-proportioned bedrooms
- Modern family bathroom decorated with Porcelanosa tiles

### GROUND FLOOR

KITCHEN/DINING/ FAMILY ROOM	5.55M X 5.21M	18'3" X 17'1"
LIVING ROOM	4.56M X 3.15M	14'11" × 10'4"

### FIRST FLOOR

MASTER BEDROOM	3.20M X 2.94M	10'6" × 9'8"
BEDROOM 2	3.06M X 2.56M	10'1" × 8'5"
BEDROOM 3	2.35M X 2.20M	7'9" × 7'3"

K Skylight windows

SVP

Please refer to the sales consultant for specific plot details as the illustrations shown are computer generated impressions of how the property may look so are indicative only. Furniture positioning is indicative only, wardrobes are not included and are only there for illustration purposes. External details or finishes may vary on individual plots and homes may be built in either detached or attached styles depending on the development layout. Exact specifications, window styles and whether a property is left or right handed may differ from plot to plot. The floorplans shown are not scale. Measurements are based on the original drawings. Slight variations may occur during construction. Produced by the Vistry Group Design Studio. When you have finished with this leaflet please recycle it. DS11513 / 09.24

# THE LONGFORD

THREE BEDROOM HOME

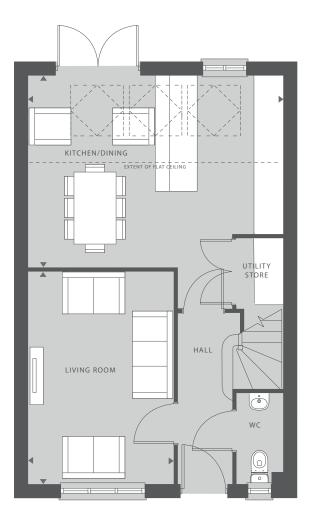


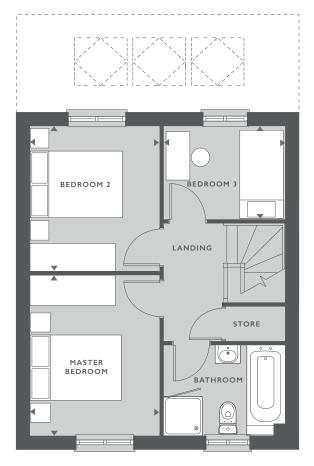




## THE LONGFORD

#### **THREE** BEDROOM HOME





### FEATURES:

- Stylish open-plan kitchen/dining room
- Impressive skylight windows and French doors leading to rear garden
- Spacious separate living room
- Three well-proportioned bedrooms
- Modern family bathroom with separate shower cubicle decorated with Porcelanosa tiles

### GROUND FLOOR

KITCHEN/DINING ROOM	5.37M X 4.05M	17'8" X 13'3"
LIVING ROOM	4.48M X 3.07M	14'9" × 10'1"

### FIRST FLOOR

MASTER BEDROOM	3.38M X 2.72M	11'1" × 8'11"
BEDROOM 2	3.04M X 2.72M	10'0" × 8'11"
BEDROOM 3	2.54M X 1.95M	8'4" × 6'5"

Skylight windows



Please refer to the sales consultant for specific plot details as the illustrations shown are computer generated impressions of how the property may look so are indicative only. Furniture positioning is indicative only, wardrobes are not included and are only there for illustration purposes. External details or finishes may vary on individual plots and homes may be built in either detached or attached styles depending on the development layout. Exact specifications, window styles and whether a property is left or right handed may differ from plot to plot. The floorplans shown are not scale. Measurements are based on the original drawings. Slight variations may occur during construction. Produced by the Vistry Group Design Studio. When you have finished with this leaflet please recycle it. DS11513 / 09.24

# THE BOWMONT

FOUR BEDROOM HOME





# THE BOWMONT

#### FOUR BEDROOM HOME





#### FEATURES:

- Spacious living room with beautiful bay windows
- Stylish open-plan kitchen and dining/family room
- Impressive skylight windows and French doors leading to rear garden
- Practical study and downstairs WC
- Modern family bathroom decorated with Porcelanosa tiles

### GROUND FLOOR

(ITCHEN / DINING FAMILY ROOM	8.44M × 3.68M	27'8" × 12'1"
LVING ROOM	3.87M X 3.51M	12'8" × 11'6"
STUDY	2.33M X 2.17M	7'8" × 7'2"

### FIRST FLOOR

MASTER BEDROOM	3.26M X 3.08M	10'8" × 10'1"
BEDROOM 2	3.00M X 2.70M	9'10" × 8'10"
BEDROOM 3	3.84M X 2.50M	12'7" × 8'3"
BEDROOM 4	2.17M X 2.01M	7'1" × 6'7"

Skylight windows

SVP

Please refer to the sales consultant for specific plot details as the illustrations shown are computer generated impressions of how the property may look so are indicative only. Furniture positioning is indicative only, wardrobes are not included and are only there for illustration purposes. External details or finishes may vary on individual plots and homes may be built in either detached or attached styles depending on the development layout. Exact specifications, window styles and whether a property is left or right handed may differ from plot to plot. The floorplans shown are not to scale. Measurements are based on the original drawings. Slight variations may occur during construction. Produced by the Vistry Group Design Studio. When you have finished with this leaflet please recycle it. DS11513 / 09.24

# THE MELTON

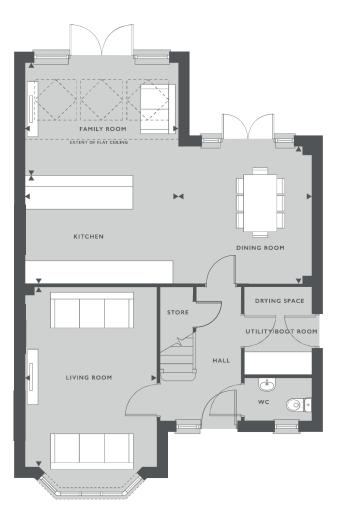
FOUR BEDROOM HOME



COUNTRYSIDE Homes

# THE **MELTON**

#### FOUR BEDROOM HOME





#### FEATURES:

- Stylish open-plan kitchen/dining/family room
- Impressive skylight windows and French doors leading to rear garden
- Spacious separate living room with beautiful bay window
- En-suite to master bedroom and bedroom 2

#### GROUND FLOOR

KITCHEN	4.07M X 2.85M 13'4" X 9'4"
LIVING ROOM	4.78M × 3.49M 15'8" × 11'5"
FAMILY ROOM	4.07M × 3.01M 13'4" × 9'10"
DINING ROOM	3.63M X 3.53M 11'11" X 11'7"

### FIRST FLOOR

MASTER BEDROOM	4.12M × 2.92M 13'6" × 9'7"
BEDROOM 2	3.41M × 2.70M 11'3" × 8'10"
BEDROOM 3	3.45M × 2.39M 11'4" × 7'10"
BEDROOM 4	3.03M × 2.36M 9'11" × 7'9"

c/c Cylinder cupboard €∑∃ Skylight windows ■ SVP

Please refer to the sales consultant for specific plot details as the illustrations shown are computer generated impressions of how the property may look so are indicative only. Furniture positioning is indicative only, wardrobes are not included and are only there for illustration purposes. External details or finishes may vary on individual plots and homes may be built in either detached or attached styles depending on the development layout. Exact specifications, window styles and whether a property is left or right handed may differ from plot to plot. The floorplans shown are not to scale. Measurements are based on the original drawings. Slight variations may occur during construction. Produced by the Vistry Group Design Studio. When you have finished with this leaflet please recycle it. DS13752 / 03.25



FOUR BEDROOM HOME



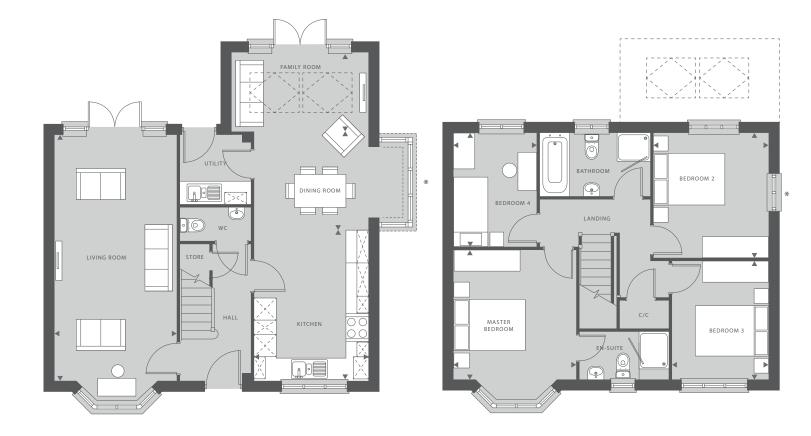






# THE STRATFORD

#### FOUR BEDROOM HOME



#### FEATURES:

- Stylish open-plan kitchen and dining/family room
- Impressive skylight windows and French doors leading to rear garden
- Spacious separate living room with stylish bay window and French doors
- Under the stairs storage, a compact utility room and a convenient downstairs WC
- Master bedroom with en-suite and bay window
- Modern family bathroom with separate shower cubicle and bath

### **GROUND FLOOR**

KITCHEN	4.05M X 3.07M	13'3" × 10'1"
DINING	3.07M X 2.92M	10'1" × 9'7"
FAMILY ROOM	3.68M X 1.92M	12'1" X 6'4"
LIVING ROOM	6.64M X 3.27M	21'10" × 10'9"

#### FIRST FLOOR

MASTER BEDROOM	3.48M X 3.29M	11'5" × 10'10"
BEDROOM 2	3.35M × 3.06M	11'0" × 10'0"
BEDROOM 3	3.17M X 2.58M	10'5" × 8'6"
BEDROOM 4	3.04M X 2.22M	10'0" × 7'4"

Bay window and additional bedroom 2 window \* to plots 46, 146, 183, 225, 244 and 268 only

K X Skylight windows C/C = Cylinder cupboardSVP

Please refer to the sales consultant for specific plot details as the illustrations shown are computer generated impressions of how the property may look so are indicative only. Furniture positioning is indicative only, wardrobes are not included and are only there for illustration purposes. External details or finishes may vary on individual plots and homes may be built in either detached or attached styles depending on the development layout. Exact specifications, window styles and whether a property is left or right handed may differ from plot to plot. The floorplans shown are not to scale. Measurements are based on the original drawings. Slight variations may occur during construction. Produced by the Vistry Group Design Studio. When you have finished with this leaflet please recycle it.

# THE DUNHAM

the factor to the factor to the start

FOUR BEDROOM HOME





# THE DUNHAM

#### FOUR BEDROOM HOME



#### FEATURES:

- Stylish open-plan kitchen/dining room
- Impressive skylight windows and French doors
- Spacious separate living room with beautiful bay window
- Convenient downstairs utility room, WC and integral garage access
- Private master bedroom with en-suite and skylight windows
- Three further well-proportioned bedrooms
- Modern family bathroom with separate shower cubicle

### **GROUND FLOOR**

KITCHEN/DINING	5.37M X 4.00M	17'8" × 13'2"
LIVING ROOM	4.50M × 3.07M	14'9" × 10'1"

### FIRST FLOOR

BEDROOM 2	3.15M X 2.72M	10'4" × 8'11"
BEDROOM 3	3.27M X 2.72M	10'9" × 8'11"
BEDROOM 4/OFFICE	2.53M X 1.92M	8'4" × 6'4"

### SECOND FLOOR

MASTER BEDROOM 5.37M X 4.31M 17'8" X 14'2"

\* Windows apply to plots 59, 60, 187, 188, 243, 261 and 267 only. Please see sales consultant for further details.

K Skylight windows C/C = Cylinder cupboard SVP

Please refer to the sales consultant for specific plot details as the illustrations shown are computer generated impressions of how the property may look so are indicative only. Furniture positioning is indicative only, wardrobes are not included and are only there for illustration purposes. External details or finishes may vary on individual plots and homes may be built in either detached or attached styles depending on the development layout. Exact specifications, window styles and whether a property is left or right handed may differ from plot to plot. The floorplans shown are not to scale. Measurements are based on the original drawings. Slight variations may occur during construction. Produced by the Vistry Group Design Studio. When you have finished with this leaflet please recycle it.

# THE LYMINGTON

FOUR BEDROOM HOME



COUNTRYSIDE Homes

# THE LYMINGTON

#### FOUR BEDROOM HOME



### FEATURES:

- Stylish open-plan kitchen/dining room
- Impressive skylight windows and French doors leading to rear garden
- Spacious separate living room with beautiful bay window
- Convenient downstairs WC and integral garage access
- Spacious master bedroom with en-suite
- Three further well-proportioned bedrooms
- Modern family bathroom

## GROUND FLOOR

KITCHEN/DINING ROOM	5.61M X 5.22M	18'5" X 17'2"
LIVING ROOM	4.33M X 3.04M	14'3" × 10'

### FIRST FLOOR

MASTER BEDROOM	5.27M X 2.78M	17'3"X 9'2"
BEDROOM 2	3.60M X 2.92M	11'10" × 9'7"
BEDROOM 3	3.05M X 2.58M	10'0" × 8'6"
BEDROOM 4/OFFICE	2.53M X 2.04M	8'4" × 6'9"

 $\begin{bmatrix} & & \\ &$ 

Please refer to the sales consultant for specific plot details as the illustrations shown are computer generated impressions of how the property may look so are indicative only. Furniture positioning is indicative only, wardrobes are not included and are only there for illustration purposes. External details or finishes may vary on individual plots and homes may be built in either detached or attached styles depending on the development layout. Exact specifications, window styles and whether a property is left or right handed may differ from plot to plot. The floorplans shown are not to scale. Measurements are based on the original drawings. Slight variations may occur during construction. Produced by the Vistry Group Design Studio. When you have finished with this leaflet please recycle it. DS11513 / 09.24

# THE OAKHA

FOUR BEDROOM HOME



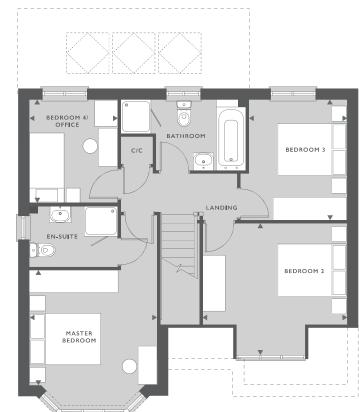




# THE OAKHAM

#### FOUR BEDROOM HOME





### FEATURES:

- Spacious living room with stylish bay window
- Stylish open-plan kitchen/dining room
- Impressive skylight windows and French doors leading to rear garden
- Convenient downstairs utility room, WC and integral garage access
- Master bedroom with en-suite and large bay window
- Three further well-proportioned bedrooms
- Modern family bathroom with separate shower cubicle decorated with Porcelanosa tiles

## **GROUND FLOOR**

KITCHEN/DINING/ FAMILY ROOM	5.58M X 5.39M	18'4" × 17'8"
LIVING ROOM	4.23M X 3.44M	13'11" × 11'4"

### FIRST FLOOR

MASTER BEDROOM	3.44M X 3.03M	11'4" × 10'0"
BEDROOM 2	3.93M X 2.69M	12'11" X 8'10"
BEDROOM 3	3.20M X 2.60M	10'6" × 8'7"
BEDROOM 4/OFFICE	2.75M X 2.37M	9'0" × 7'9"

K Skylight windows C/C = Cylinder cupboard SVP

Please refer to the sales consultant for specific plot details as the illustrations shown are computer generated impressions of how the property may look so are indicative only. Furniture positioning is indicative only, wardrobes are not included and are only there for illustration purposes. External details or finishes may vary on individual plots and homes may be built in either detached or attached styles depending on the development layout. Exact specifications, window styles and whether a property is left or right handed may differ from plot to plot. The floorplans shown are not to scale. Measurements are based on the original drawings. Slight variations may occur during construction. Produced by the Vistry Group Design Studio. When you have finished with this leaflet please recycle it. DS11513 / 09.24